### **FAN FILTER UNIT WITH BENCHTOP REPLACEABLE FILTER**

### **FEATURES:**


- THE MOST ENERGY EFFICIENT LINE OF FAN FILTER UNITS (FAN FILTER MODULES) ON THE MARKET TODAY, USING 15-50% LESS ENERGY THAN COMPARABLE PRODUCTS
- PROVIDES HIGH VOLUMES OF HEPA FILTERED AIRFLOW (FOR 99.99% REMOVAL OF PARTICULATE) AT LOW SOUND LEVELS
- VERSATILE CONSTRUCTION OPTIONS TO SUIT ANY APPLICATION ROOM-SIDE OR BENCH-TOP REPLACEABLE FILTER

  - SUPPLY OR EXHAUST FLOW CONFIGURATIONS IN A VARIETY OF MODULE SIZES FACTORY PROGRAMMED EC MOTOR
- QUICK AND EASY INSTALLATION










## FFU 360°

### FAN FILTER UNIT WITH BENCHTOP REPLACEABLE FILTER 3D INTERACTIVE MODELS



PRODUCT CONFIGURATIONS (CLICK BUTTONS TO TOGGLE VIEWS)

- USE THE SCROLL WHEEL TO ZOOM - HOLD DOWN THE LEFT MOUSE BUTTON TO ROTATE

- HOLD DOWN CTRL AND LEFT MOUSE BUTTON TO MOVE

buce	CRITICAL ENVIRONMENTS
------	--------------------------

PROJECT:

273442 Revision: B 11-17-2022

SHEET 2 OF 6

### FAN FILTER UNIT WITH BENCHTOP REPLACEABLE FILTER **CONSTRUCTION DETAILS AND OPTIONS - SUPPLY**

#### STANDARD CONSTRUCTION

- GALVANIZED STEEL CONTROL BOX WITH DISCONNECT SWITCH
- ALUMINUM PLENUM CONSTRUCTION
- FACTORY INSTALLED LATCHES ON PLENUM FOR TOOL FREE FILTER INSTALLATION/REPLACEMENT (IN FIELD BY OTHERS)
- TOPSIDE MOTOR/BLOWER ACCESS
- BENCHTOP REMOVABLE FILTER, PACKAGED SEPARATELY FOR JOBSITE INSTALLATION BY OTHERS
- EXTRUDED ALUMINUM FILTER FRAME WITH URETHANE GEL
- WALKABLE PLENUM (250 LBS)
- STATIC PRESSURE AND AEROSOL SAMPLE PORT
- LAY IN CEILING INSTALLATION ONLY. FOR SURFACE MOUNT INSTALLATION ORDER SEPARATE HGMF FRAME. SEE HGMF SUBMITTAL (271137)
- SQUARE INLET COLLAR
- WASHABLE PRE-FILTER (NON-DUCTED UNITS)

#### PLENUM FINISH

- ☐ WASHED MILL ALUMINUM
- ☐ B12 STANDARD WHITE

#### **INLET SIZES**

- □ NONE (UNDUCTED)
- ☐ 10" ROÙND
- ☐ 12" ROUND
- ☐ 14" ROUND

#### **FILTER**

- ☐ HEPA 2" IEST RP CC001 TYPE J
- ☐ ULPA 2" IEST RP CC001 TYPE F

#### **FAN POWER VOLTAGE**

- □ 115V
- □ 208V □ 240V
- □ 277V

#### MOTOR

☐ PSC MOTOR, 60Hz, 1 PHASE

☐ FORWARD CURVED ☐ BACKWARD CURVED

### ☐ EC MOTOR, 50/60 Hz, 1 PHASE

**FAN CONTROLLER** 

☐ PSC MOTOR STANDARD UNIVERSAL SPEED CONTROLLER ☐ EC MOTOR STANDARD SPEED CONTROLLER

□ BACnet FLOW CONTROLLER. MOTOR AND FILTER STATUS OVER BACnet. SEE BFC MANUAL FOR DETAILS. (EC MOTOR ONLY)

#### FILTER AND MOTOR STATUS LIGHTS

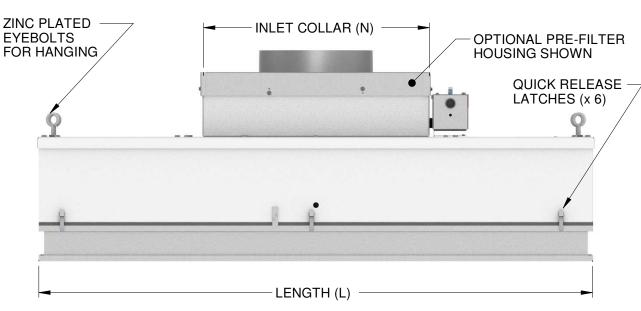
☐ TRI-COLOR FACE MOUNTED LED FILTER AND MOTOR STATUS LIGHT EC MOTOR LED INTEGRATES WITH BACnet, PSC MOTOR LED INCLUDES **6" TALL CONTROL BOX** 

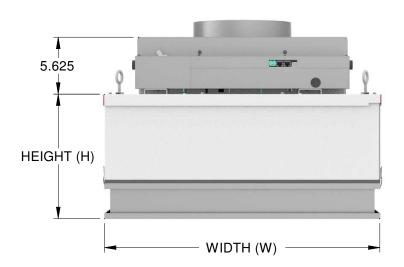
#### **MOTOR PROGRAM**

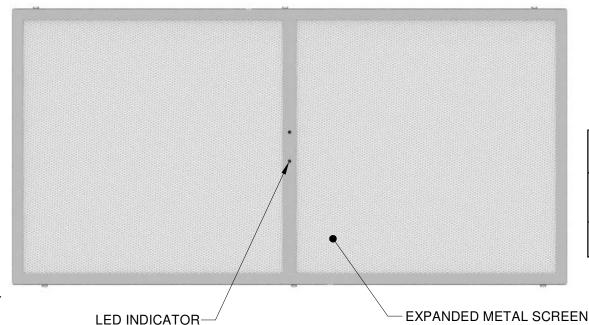
- ☐ CONSTANT FLOW
- ☐ CONSTANT TORQUE

#### **OPTIONS**

- ☐ WALL MOUNTED SPEED CONTROL (SEE FFUCS SUBMITTAL 273558)
- ☐ POWER CORD (8ft 115V or 6ft 277V)
- ☐ MERV 8 PRE-FILTER (NON-DUCTED UNITS ONLY)
- ☐ MERV 8 PRE-FILTER WITH SIDE ACCESS HOUSING (DUCTED UNITS ONLY)
- ☐ WASHABLE PRE-FILTER WITH SIDE ACCESS HOUSING (DUCTED UNITS ONLY)
- ☐ NETC12 12 FOOT RJ45 NETWORKING CABLE FOR BACNet DAISY CHAIN
- □ NETC35 35 FOOT RJ45 NETWORKING CABLE FOR BACnet DAISY CHAIN

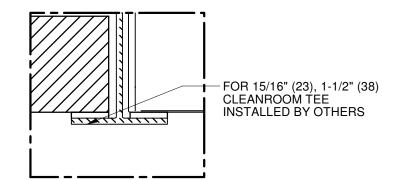








FC 24x36 23.625 35.625 11.000 20.000 5.1 4.0/1.6/1.6 4.8/2.7/2.4  24x48 23.625 47.625 11.000 20.000 7.0 4.0/1.6/1.6 4.5/2.6/2.5  BC 24x36 23.625 35.625 11.000 20.000 5.1 4.0/1.6/1.6 2.3/1.5/1.5	WHEEL TYPE	NOMINAL UNIT SIZE	WIDTH (W)	LENGTH (L)	HEIGHT* (H)	INLET COLAR (N)	FILTER AREA	MAX AMPS FAN (PSC) (115/240/277)	MAX AMPS FAN (EC) (115/240/277)
24x48 23.625 47.625 11.000 20.000 7.0 4.0/1.6/1.6 4.5/2.6/2.5  BC 24x36 23.625 35.625 11.000 20.000 5.1 4.0/1.6/1.6 2.3/1.5/1.5	FC	24x24	23.625	23.625	11.000	16.000	3.3	4.0/1.6/1.6	3.2/1.8/1.6
BC 24x36 23.625 35.625 11.000 20.000 5.1 4.0/1.6/1.6 2.3/1.5/1.5		24x36	23.625	35.625	11.000	20.000	5.1	4.0/1.6/1.6	4.8/2.7/2.4
BC 2002 0002 1000 2000		24x48	23.625	47.625	11.000	20.000	7.0	4.0/1.6/1.6	4.5/2.6/2.5
	ВС	24x36	23.625	35.625	11.000	20.000	5.1	4.0/1.6/1.6	2.3/1.5/1.5
24x48   23.625   47.625   11.000   20.000   7.0   4.0/1.6/1.6   2.9/1.6/1.6		24x48	23.625	47.625	11.000	20.000	7.0	4.0/1.6/1.6	2.9/1.6/1.6

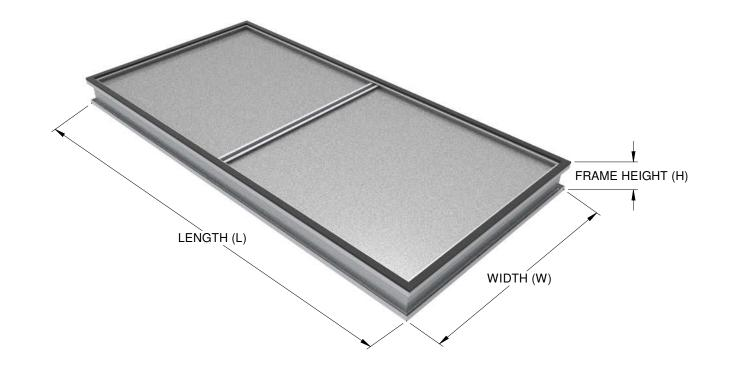
LEDK OPTION WITH PSC MOTOR ADDS 6" TALL LED BOX





### **FAN FILTER UNIT WITH BENCHTOP REPLACEABLE FILTER FILTER DETAILS**





- FILTER PLEATS RUN PARALLEL TO THE WIDTH (W) DIMENSION
- DIMENSIONS L & W TOLERANCES +/- 1/16"
   FILTERS COME WITH GASKETED UPSTREAM FLANGE AND CENTER MULLION WITH STATIC PRESSURE PORTS
   EXPANDED PAINTED WHITE SCREEN ON THE DOWNSTREAM SIDE
- FRAME DETAILS:
- MATERIAL: ANODIZED EXTRUDED ALUMINUM
- THICKNESS: 1/16" (MINIMUM)
   HEPA FILTERS EFFICIENCY AND LEAK SCAN TESTED TO IEST RP CC001 TYPE J
   ULPA FILTERS EFFICIENCY AND LEAK SCAN TESTED TO
- IEST RP CC001 TYPE F
- FILTER PACKAGED SEPERATELY FROM DIFFUSER FOR JOB SITE **INSTALLATION BY OTHERS**

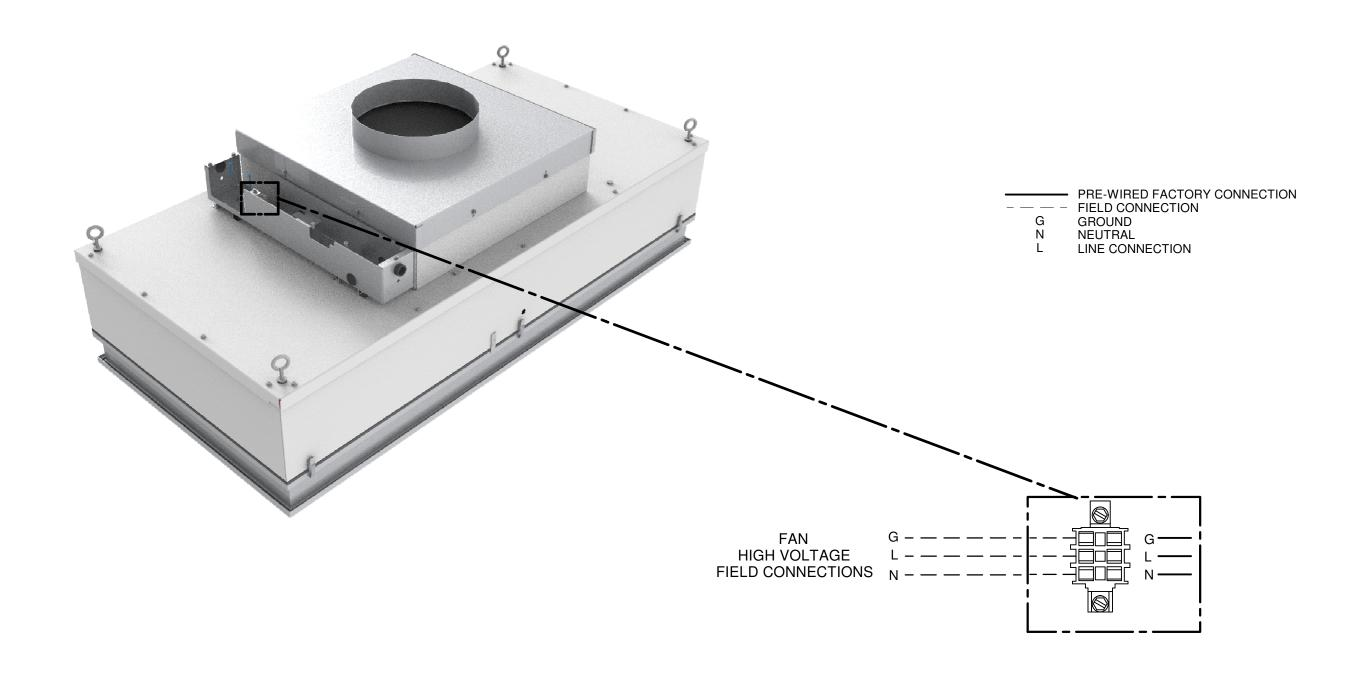
ACTUAL FILTER SIZE						
WIDTH (W)	LENGTH (L)	HEIGHT (H)				
23.625	23.625	3.06				
23.625	35.625	3.06				
23.625	47.625	3.06				

PROJECT:

VISIT PRICE INDUSTRIES WEBSITE FOR FILTER QUICK START GUIDE https://www.priceindustries.com/content/uploads/assets/literature/manuals/section%20e/ftr-room-side-replaceable-filter-rsr-quick-start-guide.pdf

273442 Revision: B 11-17-2022

# FAN FILTER UNIT WITH BENCHTOP REPLACEABLE FILTER FIELD CONNECTION DETAILS




PROJECT:

INSTALLATION WORK AND ELECTRICAL WIRING MUST BE COMPLETED BY A CERTIFIED ELECTRICIAN AND/OR QUALIFIED PERSON(S) IN ACCORDANCE WITH APPLICABLE ELECTRICAL CODES AND STANDARDS

273442 Revision: B 11-17-2022

## FAN FILTER UNIT WITH BENCHTOP REPLACEABLE FILTER SUPPORTING CONTENT



### **MANUALS**

FFU/PURAFLO INSTALLATION MANUAL
FFU/PURAFLO WIRING DIAGRAMS
BACnet WIRING GUIDELINES FOR PRICE CONTROLS MANUAL
BFC BACnet FLOW CONTROLLER MANUAL
FTR BENCH TOP REPLACEABLE (BTR) QUICK START GUIDE
INJ AEROSOL INJECTION PORT USER MANUAL
INJ REMOTE AEROSOL INJECTION PORT INSTALLATION MANUAL
LEDK FILTER STATUS INDICATOR KIT INSTALLATION MANUAL




### **SUBMITTALS**

FFU FAN FILTER UNIT CONTROLS SUBMITTAL
FTR REPLACEMENT FILTER SUBMITTAL
HGMF HOSPITAL GRADE MOUNTING FRAME SUBMITTAL



### **CATALOG / PERFORMANCE**

FFU FAN FILTER UNIT CATALOG
FFU FAN FILTER UNIT PERFORMANCE DATA



### **VIDEOS**

FFU FAN FILTER UNIT SYSTEM DESIGN
FFU FAN FILTER UNIT CONTROL OPTIONS
BFC BACnet FLOW CONTROLLER START-UP GUIDE AND BASICS
FILTER TESTING & AEROSOL INJECTION
HIGH PERFORMANCE MANUFACTURING ON CRITICAL ENVIRONMENTS PRODUCTS




### **SPECIFICATIONS**

FFU FAN FILTER UNIT SPECIFICATION
FFU FAN FILTER UNIT EXHAUST FLOW SPECIFICATION



FOR MORE INFORMATION ON PRICE FAN FILTER UNITS, VISIT PRICEINDUSTRIES.COM



© Copyright Price Industries 2021 SHEET 6